

MONTHLY MEMBERSHIP PROGRESS REPORT

District 5M 7

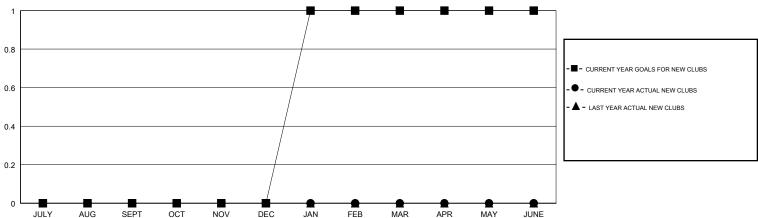
Results as of: 03/31/2018

GMT CA

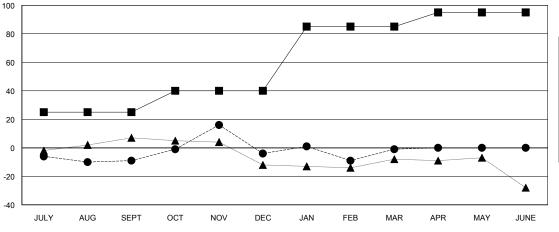
MICHAEL MOLENDA **LOCATION MINNESOTA**

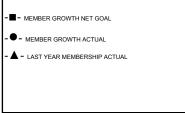
Clubs				Members			
RESULTS FOR 2017-2018				RESULTS FOR 2017-2018			
QUARTER	NEW CLUB GOAL	NEW CLUBS	DROPPED CLUBS	QUARTER	MEMBER GROWTH NET GOAL	MEMBER GROWTH ACTUAL	DROPPED MEMBERS ACTUAL (including transfers)
JULY/AUG/SEPT	0	0	0	JULY/AUG/SEPT	25	58	66
OCT/NOV/DEC	0	0	0	OCT/NOV/DEC	15	54	45
JAN/FEB/MAR	1	0	0	JAN/FEB/MAR	45	31	26
APR/MAY/JUNE	0	0	0	APR/MAY/JUNE	10	0	0

GOALS AND ACTUAL NEW CLUBS CUMULATIVE









DROPPED CLUBS: 0	
DROPPED MEMBERS	
DECEASED	18
CLUB CANCELLED	0
OTHER	119
TOTAL	137

39 CLUBS OF 52 ADDED 1 OR MORE	
NEW MEMBERS	

	TOTAL FAMILY UNIT MEMBERS
CLICK HERE FOR CUMULATIVE	
MEMBERSHIP DATA	

1,431 (75.63%)

461 (24.37%)

GENDER DISTRIBUTION

Women Percentage Fiscal Year Goal: 56%

MALE

FEMALE

352